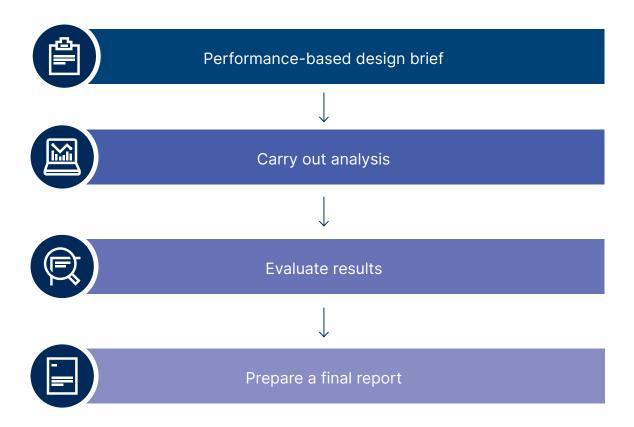
Guidance Document

Performance Solution Process

The Australian Building Codes Board (ABCB) has produced this document to facilitate the development of Performance Solutions. The document is intended to provide guidance on the process outlined in A2G2 of the National Construction Code (NCC), Volumes One, Two and Three. This process and guidance is suitable for the development of both simple and complex Performance Solutions.

A2G2(4) requires project stakeholders to collaborate and develop an agreed pathway for the design process to follow, in order to produce an acceptable outcome. The documentation to support a Performance Solution needs to be sufficient to reflect the complexity of the Performance Solution.

A process to assist in the development of a Performance Solution is outlined below:



Reminder: This guidance document needs to be read in conjunction with the relevant legislation of the appropriate state or territory. It is written in generic terms and is not intended that the content of the guidance document counteract or conflict with the legislative requirements, any references in legal documents, any other documents issued by the administration or any directives by the appropriate authority.

© Commonwealth of Australia and the States and Territories of Australia 2022, published by the Australian Building Codes Board.

The material in this publication is licensed under a Creative Commons Attribution—4.0 International licence, with the exception of third party materials and any trade marks. It is provided for general information only and without warranties of any kind. More information on this CC BY licence is set out at the Creative Commons Website. For information regarding this publication, see www.abcb.gov.au.





May 2022 abcb.gov.au



Guidance Document

1. Prepare a Performance Based Design Process

A performance-based design brief (PBDB) is a document that is developed in collaboration with key stakeholders as part of a proposed performance-based design and approval process. When completed, the PBDB becomes the platform upon which the proposed design is constructed.

The purpose of the PBDB is to record fundamental activities and outcomes of the performance-based design process, as agreed during key stakeholder negotiations. When the PBDB is finalised, all critical activities and outcomes would have been identified. Consequently, the design process can be commenced with a high degree of confidence that provided the requirements of the PBDB are achieved, the proposed design is likely to be approved.

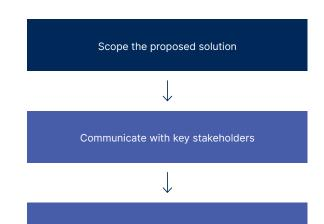
The process of developing a PBDB is typically initiated by the designer through round table discussions amongst key stakeholders. A need for ongoing discussion is usually determined by the success of initial negotiations and/or the complexity of the proposed solution(s).

Generally, key stakeholders in a Performance Solution include:

- · building owner or owner's representative
- builder or project manager
- · relevant design process practitioners such as
 - architects
 - engineers (structural, hydraulic, fire safety, civil etc.)
 - design specialists (ESD, HVAC etc.)
 - building design professionals
 - trade practitioners
- appropriate approval authority, including building surveyors¹
- other relevant agencies related to
 - health
 - environment
 - fire safety
 - infrastructure (water and sewerage)
- representatives of any other relevant party.

The scope and content of a PBDB will depend on the scope and complexity of the proposed solution, so these two aspects should be established early in the process. Typically a PBDB should include:

- a summary of the proposal, for example
 - building type and function
 - effective height
 - location of the building
- a description and explanation of the proposed solution
- nominated applicable Performance Requirement(s)
- agreed analytical assessment processes
- agreed acceptance criteria
- · required scope of supporting evidence
- format and content of the final report
- acknowledgement of participants.



Document data relevant to:

- · the subject building
- the scope and basis of proposal
- applicable performance requirements
- applicable assessment process
- scope of supporting evidence
- agreed acceptance criteria
- format and content of final report

Stakeholders sign off on agreed PBDP

¹In order to avoid perceived or potential conflicts of interest an appropriate approval authority may limit its involvement in the overall design process to the development of the PBDB only.



May 2022 ncc.abcb.gov.au

Guidance Document

2. Carry out analysis

Given that each Performance Solution is unique, each proposal will require a specific analysis relevant to its complexity. In order to assure compliance with the NCC, a Performance Solution must be evaluated according to one or more of the Assessment Methods outlined in the NCC.

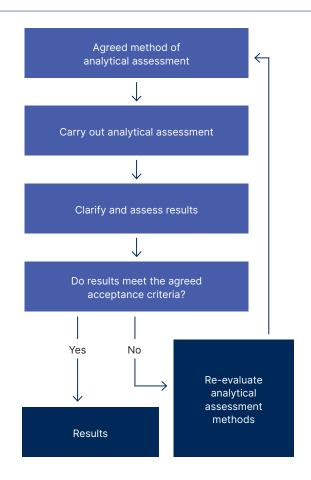
Any analytical assessment should be completed as agreed in the PBDB.

Examples of tools that could be used to evaluate a design proposal include:

- comparative or absolute analysis
- qualitative or quantitative analysis
- calculations
- testing
- modelling

As each process may require specific input and output information, it is essential that potential variables in the agreed method of evaluation are identified during the stakeholder consultation process and documented within the PBDB prior to commencing the activity.

Ultimately, agreed analytical processes may need to be reviewed if initial outcomes do not meet the agreed acceptance criteria.



3. Evaluate results

During the process of analysis, multiple trials or design scenarios may have been considered and analysed.

It is then necessary to collate and evaluate these results and draw conclusions to form the final report. The evaluation needs to take into account the agreed acceptance criteria for the analysis as set out in the PBDB and the results of any uncertainties or sensitivities.

Further analysis, modelling and/or testing may be required if the outcomes are not consistent with the agreed acceptance criteria.





May 2022 ncc.abcb.gov.au



Guidance Document

4. Prepare a final report

The final report should clearly demonstrate that compliance with the NCC Performance Requirements agreed in the PBDB has been achieved. The content of a typical final report must comply with A2G2(4)(d) and may include:

- An overview of the PBDB, including:
 - Scope of the project
 - Stakeholders
 - Applicable NCC Performance Requirements and Deemed-to-Satisfy Provisions
 - Assessment Method/s used
 - Approaches and methods of analysis
 - Any assumptions that were made
 - Acceptance criteria and safety factors agreed to by stakeholders
- Overview and outline the analysis, modelling and/or testing carried out
 - Method of analysis used
 - Calculations and outcomes
 - The sensitivities, redundancies and uncertainty studies carried out
 - The results obtained and relevance to the PBDB
- · Evaluation of results including:
 - Comparison of results with acceptance criteria
 - Any further sensitivity studies undertaken
 - Any expert judgement applied and its justification
- Conclusion
 - Specifications of the final design that are deemed to be acceptable
 - Confirmation that the NCC Performance Requirement/s were met
 - All limitations to the design and any conditions of use.



The development and approval of a Performance Solution can be made a relatively simple process if it is initiated by the collaborative preparation of a PBDB. Using this process can assist in the development of a solution which satisfies the requirements of the NCC specifically the Performance Requirements of Volumes One, Two and Three of the NCC. Practical scenarios applying this Performance Solution process are available from the ABCB website to assist you to better understand and apply this process. A range of other tools, guidelines and templates have also been produced by state and territory regulatory authorities and industry associations.



























May 2022